

Topics A-Z Contact IDCU

» <u>Influenza</u> » Surveillance » <u>2009</u> » <u>Week 33</u>: Surveillance

EAID Home

En Español



ICD-9 487; ICD-10 J10,11

Related Topics: <u>Protecting Yourself During the Cold and Flu Season</u>, <u>Avian</u>

Flu, Vaccine Preventable Diseases, Asthma and SARS

Antiviral Guidance Conferences Other

<u>Sites Overview Reporting</u> Surveillance <u>Handbook Vaccine</u>

<u>ILINet</u> <u>2010-2011</u> <u>2009 - 2010</u> 2008 - 2009 <u>2007 - 2008</u> <u>2006 - 2007</u> <u>2005 - 2006</u> <u>2004 - 2005</u>

<u>2003 - 2004</u> <u>2002 - 2003</u> <u>2001 - 2002</u> <u>2000 - 2001</u> <u>1999 - 2000</u> <u>1998 - 1999</u>



2008 - 2009 Texas Influenza Surveillance Information

Current Flu Activity Report in PDF Format

Influenza Surveillance Report for MMWR Week 33

The influenza (flu) activity level for Texas for the week ending August 22, 2009 was "local." For definitions of flu activity levels please see

http://www.cdc.gov/flu/weekly/fluactivity.htm. During week 33, 81 (16.9%) specimens tested by NREVSS laboratories in Texas were positive for influenza. The percentage of visits for influenza-like illness as reported by ILINet providers in Texas was below the regional baseline.

Reports from Health Service Regions

Reports were received from all Health Service Regions (HSRs) for week 33. HSRs 2/3 and 7 reported an increased level of flu activity compared to week 32. HSRs 4/5N, 6/5S, 8, and 11 reported the same level of flu activity compared to week 32. HSRs 1 and 9/10 reported a decreased level of flu activity compared to week 32. For a map of Health Service Regions please visit the following website: www.dshs.state.tx.us/regions/state.shtm

Laboratory Results

During week 33, eight hospital laboratories and public health agencies across Texas reported conducting a total of 479 influenza tests (antigen, culture, and PCR) to the National Respiratory and Enteric Virus Surveillance System (NREVSS) sponsored by the Centers for Disease Control and Prevention (CDC). Of the 476 antigen detection tests that were performed, 81 were positive for influenza A/not subtyped. The positive results were reported from Bexar, Collin, Nueces, and Tarrant counties.

A total of 14 reports of PCR- or culture-confirmed seasonal or unsubtyped influenza were received from public health laboratories, Scott & White Memorial Hospital in Temple, Texas Children's Hospital in Houston, and other sources for the following counties during week 33 (August 16-August 22):

| Influenza A/H1 (seasonal) | Influenza A/H3 | Influenza A/not subtyped | Influenza B | | | |
|------------------------------|-------------------|----------------------------------|----------------|--|--|--|
| (none) | (none) | Bell County (3) Brazos County | (none) | | | |
| Harris County (7) | | | | | | |
| | | McLennan County (3) | | | | |

Positive point-of-care rapid tests for influenza were reported by sentinel providers throughout the state (see county map below).

Novel Influenza A Virus Infections

Please see the Texas Department of State Health Services (DSHS) novel influenza website (http://www.texasflu.org) and the CDC website (http://www.cdc.gov/h1n1flu/) for more information on the current investigation.

Antigenic Characterization

CDC has reported antigenic characterization results from 51 seasonal influenza isolates [20 influenza A/H1, 8 influenza A/H3, and 23 influenza B viruses] and 4 novel influenza A H1N1 viruses received from the DSHS Laboratory since the beginning of the 2008–09 flu season. Influenza A/H1 [20]

All 20 viruses were characterized as A/Brisbane/59/2007, the influenza A/H1 component of the 2008–09 influenza vaccine for the Northern Hemisphere.

Influenza A/H3 [8]

 All 8 viruses were characterized as A/Brisbane/10/2007, the influenza A/H3 component of the 2008-09 influenza vaccine for the Northern Hemisphere.

Influenza B (B/Victoria/02/87 and B/Yamagata/16/88 lineages) [23]

Victoria lineage [16]

• Sixteen of the influenza B viruses were characterized as belonging to the B/Victoria lineage.

Yamagata lineage [7]

• Seven viruses were characterized as B/Florida/4/2006, the influenza B component for the 2008-09 influenza vaccine for the Northern Hemisphere.

Novel influenza A/H1 [4]

 All 4 viruses were characterized as A/California/07/2009-like (H1N1), the reference virus selected by the World Health Organization (WHO) as a candidate for the novel influenza A H1N1 vaccine.

Antiviral Resistance

Since September 28, 2008, 22 seasonal influenza A/H1N1 isolates, 8 influenza A/H3N2 isolates, 23 influenza B isolates, and 5 novel influenza A/H1N1 isolates from the DSHS laboratory have been tested by CDC for antiviral resistance.

| Flu Types/Subtypes | Isolates Tested (n) | Resistant Viruses, Number (%) | | Isolates Tested (n) | Resistant Viruses, Number (%) | |
|---------------------------------|---------------------|----------------------------------|-----------|---------------------|----------------------------------|--|
| | | Oseltamivir | Zanamivir | | Adamantanes | |
| Influenza A/H1 (seasonal) | 22 | 22 (100%) | 0 (0) | 22 | 0 (0) | |
| Influenza A/H3 | 8 | 0 (0) | 0 (0) | 7 | 7 (100%) | |
| Influenza B | 23 | 0 (0) | 0 (0) | N/A* | N/A* | |
| Influenza A/H1 (novel) | 5 | 2 (40%) | 0 (0) | 5 | 5 (100%) | |

^{*}Adamantanes are not effective against influenza B viruses.

CDC has issued interim recommendations for use of antiviral medications in the 2008-09 influenza season. Those recommendations are available at:

http://www.cdc.gov/flu/professionals/antivirals/index.htm.

Influenza-Associated Pediatric Mortality

No influenza-associated pediatric fatalities were reported during week 33. Texas has reported 14 influenza-associated pediatric fatalities during the 2008-09 influenza season.

School Closures and Institutional Outbreaks

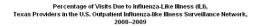
The institutional outbreak reported in week 32 in Shelby County continued into week 33; novel influenza A/H1N1 was identified in patient samples. Additional outbreaks of ILI and influenza A/H1N1 were reported in Bastrop and Burnet counties. DSHS has issued guidance for cases of ILI and novel influenza A H1N1 in summer camps, schools, and congregate facilities. Please see http://www.texasflu.org for more information.

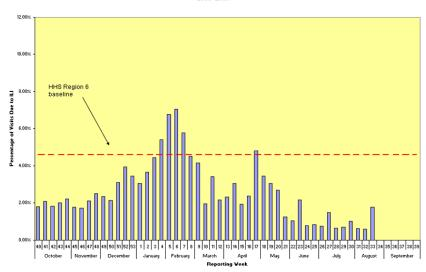
U.S. Outpatient Influenza-like Illness Surveillance Network

Thirty-one providers in Texas reported data to the U.S. Outpatient Influenza-like Illness Surveillance Network (ILINet) (formerly known as the U.S. Influenza Sentinel Provider Surveillance System) on patients with influenza-like illness (ILI) and total patients seen for any reason during week 33. Of the 30 providers who saw patients during week 33, 11 (37%) saw at least one patient with ILI. Of all patient visits during this week, 1.77% were due to ILI. The ILI baseline for HHS Region 6 (Arkansas, Louisiana, New Mexico, Oklahoma, and Texas) of the United States is 4.6% for the 2008-2009 season. The baseline is the mean percentage of patient visits for ILI during non-influenza weeks for the previous three seasons plus two standard deviations.

| Percentage of Visits for Influenza-Like Illness Reported by the US Outpatient Influenza-Like Illness Surveillance Network (ILINet) in Texas as of 8/31/2009 3:15:05 PM | | | | | | | | |
|--|----------------|------------|-------------|--------------|-------------------|--------------|-------------------|-------|
| Week | # Reporting | Age 0-4 | Age 5-24 | Age 25-64 | Age over 64 | Total ILI | Total Patients | % ILI |
| 2008- 40 | 78 | 84 | 133 | 127 | 22 | 366 | 20333 | 1.80 |
| 2008- 41 | 78 | 114 | 163 | 124 | 19 | 420 | 20105 | 2.09 |
| 2008- 42 | 79 | 107 | 156 | 90 | 7 | 360 | 19746 | 1.82 |
| 2008- 43 | 80 | 120 | 152 | 106 | 20 | 398 | 19857 | 2.00 |
| 2008- 44 | 82 | 136 | 199 | 104 | 26 | 465 | 20972 | 2.22 |
| 2008- 45 | 79 | 110 | 111 | 122 | 27 | 370 | 20959 | 1.77 |
| 2008- 46 | 74 | 110 | 107 | 103 | 23 | 343 | 19890 | 1.72 |
| 2008- 47 | 76 | 137 | 143 | 122 | 19 | 421 | 19907 | 2.11 |
| 2008- 48 | 80 | 132 | 132 | 125 | 37 | 426 | 17012 | 2.50 |
| 2008- 49 | 78 | 143 | 159 | 153 | 24 | 479 | 20446 | 2.34 |
| 2008- 50 | 76 | 133 | 146 | 108 | 28 | 415 | 19450 | 2.13 |
| 2008- 51 | 70 | 172 | 177 | 175 | 24 | 548 | 17663 | 3.10 |
| 2008- 52 | 77 | 194 | 153 | 154 | 34 | 535 | 13509 | 3.96 |
| 2008- 53 | 78 | 176 | 141 | 165 | 46 | 528 | 15329 | 3.44 |
| 2009- 01 | 79 | 162 | 182 | 188 | 38 | 570 | 18646 | 3.06 |

| | | | 10. | nao Dopi | ai dillolle | or oldio i i | eaith Service | 50, 111100 |
|-------------|----|-----|-----|----------|-------------|--------------|---------------|------------|
| 2009- 02 | 78 | 178 | 287 | 235 | 41 | 741 | 20222 | 3.66 |
| 2009- 03 | 79 | 174 | 468 | 341 | 43 | 1026 | 23058 | 4.45 |
| 2009- 04 | 79 | 260 | 679 | 333 | 47 | 1319 | 24350 | 5.42 |
| 2009- 05 | 74 | 282 | 884 | 467 | 40 | 1673 | 24734 | 6.76 |
| 2009- 06 | 80 | 301 | 965 | 392 | 59 | 1717 | 24320 | 7.06 |
| 2009- 07 | 79 | 317 | 803 | 316 | 57 | 1493 | 25821 | 5.78 |
| 2009- 08 | 74 | 221 | 552 | 283 | 57 | 1113 | 24664 | 4.51 |
| 2009- 09 | 77 | 194 | 423 | 245 | 71 | 933 | 22428 | 4.16 |
| 2009- 10 | 81 | 222 | 340 | 228 | 77 | 867 | 44281 | 1.96 |
| 2009- 11 | 77 | 167 | 269 | 178 | 58 | 672 | 19656 | 3.42 |
| 2009- 12 | 72 | 109 | 150 | 179 | 18 | 456 | 20910 | 2.18 |
| 2009- 13 | 74 | 115 | 143 | 163 | 16 | 437 | 18760 | 2.33 |
| 2009- 14 | 81 | 158 | 199 | 234 | 51 | 642 | 20963 | 3.06 |
| 2009- 15 | 78 | 92 | 138 | 156 | 23 | 400 | 21254 | 1.92 |
| 2009- 16 | 87 | 133 | 200 | 163 | 28 | 524 | 22058 | 2.38 |
| 2009- 17 | 77 | 260 | 570 | 348 | 44 | 1222 | 25406 | 4.81 |
| 2009- 18 | 72 | 200 | 361 | 185 | 31 | 777 | 22503 | 3.45 |
| 2009- 19 | 65 | 125 | 253 | 183 | 24 | 585 | 19066 | 3.07 |
| 2009- 20 | 63 | 122 | 255 | 134 | 7 | 518 | 19150 | 2.70 |
| 2009- 21 | 65 | 115 | 238 | 115 | 31 | 499 | 39787 | 1.25 |
| 2009- 22 | 62 | 109 | 202 | 97 | 23 | 431 | 40706 | 1.06 |
| 2009- 23 | 55 | 79 | 103 | 29 | 9 | 220 | 10111 | 2.18 |
| 2009- 24 | 54 | 67 | 134 | 88 | 5 | 294 | 37588 | 0.78 |
| 2009- 25 | 59 | 72 | 117 | 83 | 15 | 287 | 33839 | 0.85 |
| 2009- 26 | 60 | 68 | 111 | 78 | 13 | 270 | 36083 | 0.75 |
| 2009- 27 | 57 | 71 | 90 | 72 | 15 | 248 | 16527 | 1.50 |
| 2009- 28 | 62 | 44 | 105 | 82 | 15 | 246 | 38255 | 0.64 |
| 2009- 29 | 59 | 68 | 110 | 81 | 14 | 273 | 38175 | 0.72 |
| 2009- 30 | 52 | 25 | 41 | 23 | 11 | 100 | 9696 | 1.03 |
| 2009- 31 | 55 | 53 | 95 | 90 | 9 | 247 | 39214 | 0.63 |
| 2009- 32 | 47 | 47 | 106 | 80 | 8 | 241 | 39524 | 0.61 |
| 2009- | 31 | 19 | 77 | 119 | 11 | 226 | 12761 | 1.77 |

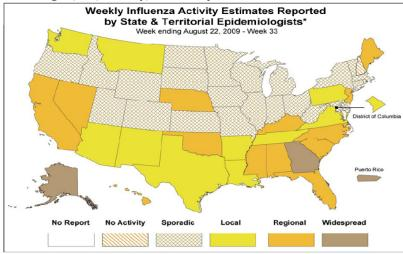




National Influenza Activity Map

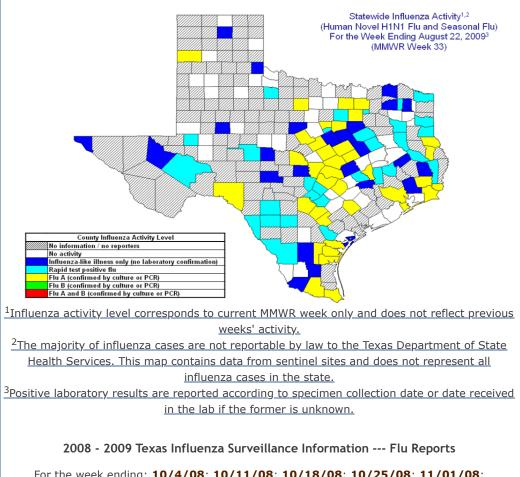
The current U.S. flu weekly report may be found at

http://www.cdc.gov/flu/weekly/fluactivity.htm.



*This map indicates geographic spread and does not measure the severity of influenza activity.

For more information on flu surveillance activities in the State of Texas, please visit our main **surveillance** page.



```
For the week ending: 10/4/08; 10/11/08; 10/18/08; 10/25/08; 11/01/08; 11/08/08; 11/15/08; 11/22/08; 11/29/08; 12/06/08; 12/13/08; 12/20/08; 12/27/08; 01/03/09; 01/10/09; 01/17/09; 01/24/09; 01/31/09; 02/07/09; 02/14/09; 02/21/09; 02/28/09; 03/07/09; 03/14/09; 03/21/09; 03/28/09; 04/04/09; 04/11/09; 04/18/09; 04/25/09; 05/02/09; 05/09/09; 05/16/09; 05/23/09; 05/30/09; 06/06/09; 06/13/09; 06/20/09; 06/27/09; 07/04/09; 07/11/09; 07/18/09; 07/25/09; 08/01/09; 08/08/09; 08/15/09; 08/22/09; 08/29/09; 09/05/09; 09/12/09; 09/19/09; 09/26/09; 10/03/09
```

Leturn to the Top of the Page

Texas Department of State Health Services - Infectious Disease Control Unit 1100 West 49th Street, Suite T801, Mail Code: 1960 PO BOX 149347 - Austin, TX 78714-9347 (512) 458-7676 - Fax: (512) 458-7616 - E-Mail

Topics A-Z / Site Map

Last updated January 10, 2011