

# PHFPC COVID-19 Vaccine Debriefing

The information presented today is based on CDC's recent guidance and MAY change.

October 13, 2021

Saroj Rai, PhD, MPH

Senior Scientific Advisor | Office of Chief State Epidemiologist

# **COVID-19 Vaccine Update**



## **COVID-19 Vaccine Updates**

- The US Food and Drug Administration has scheduled the following meeting with its Vaccines and Related Biological Products advisory committee:
  - October 14, 2021: Moderna COVID-19 Vaccine Boosters
    - Moderna COVID-19 vaccine has submitted 50 mcg as a booster dose (versus 100 mcg dose for the primary series)
  - October 15, 2021: Janssen COVID-19 Vaccine Boosters
  - October 26, 2021: Pfizer COVID-19 vaccine for 5-11 years of age
    - Pfizer COVID-19 vaccine dose for 5-11 years of age is 10 mcg (versus 30 mcg for ≥12 yrs), twodoses given 21 days apart
- The Centers for Disease Control and Prevention's Advisory Committee on Immunization Practices has scheduled the following meeting:
  - October 20-21, 2021
  - November 2-3, 2021
  - Agendas not yet posted



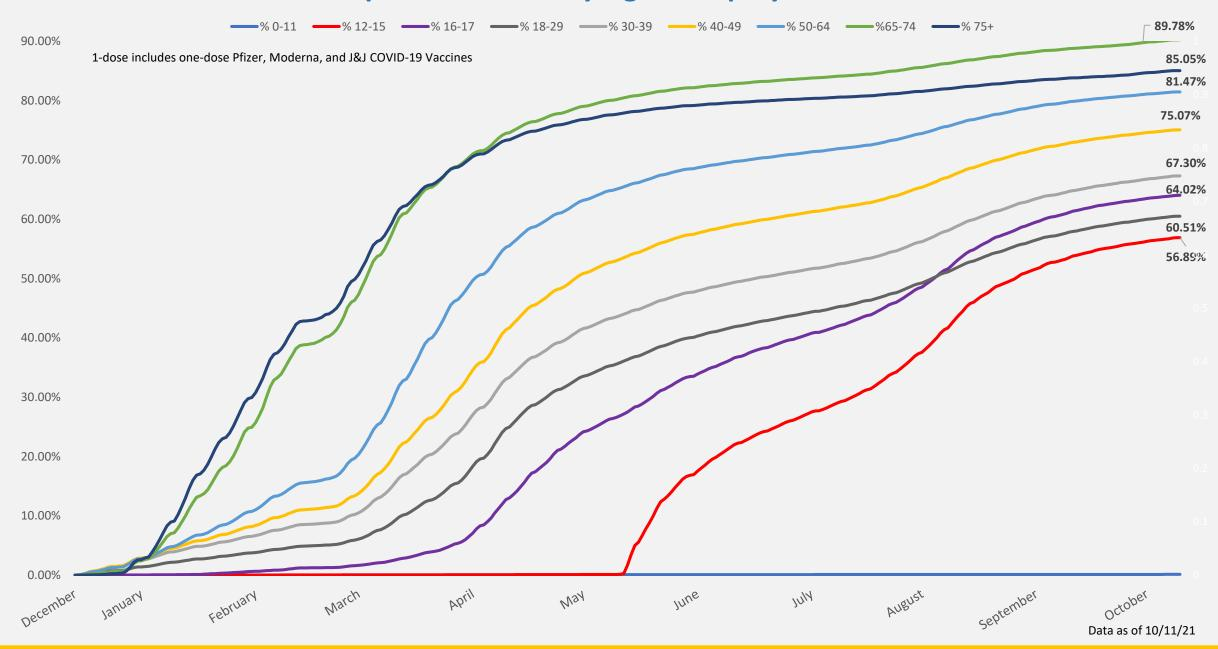
# COVID-19 Vaccine Texas Overall Summary

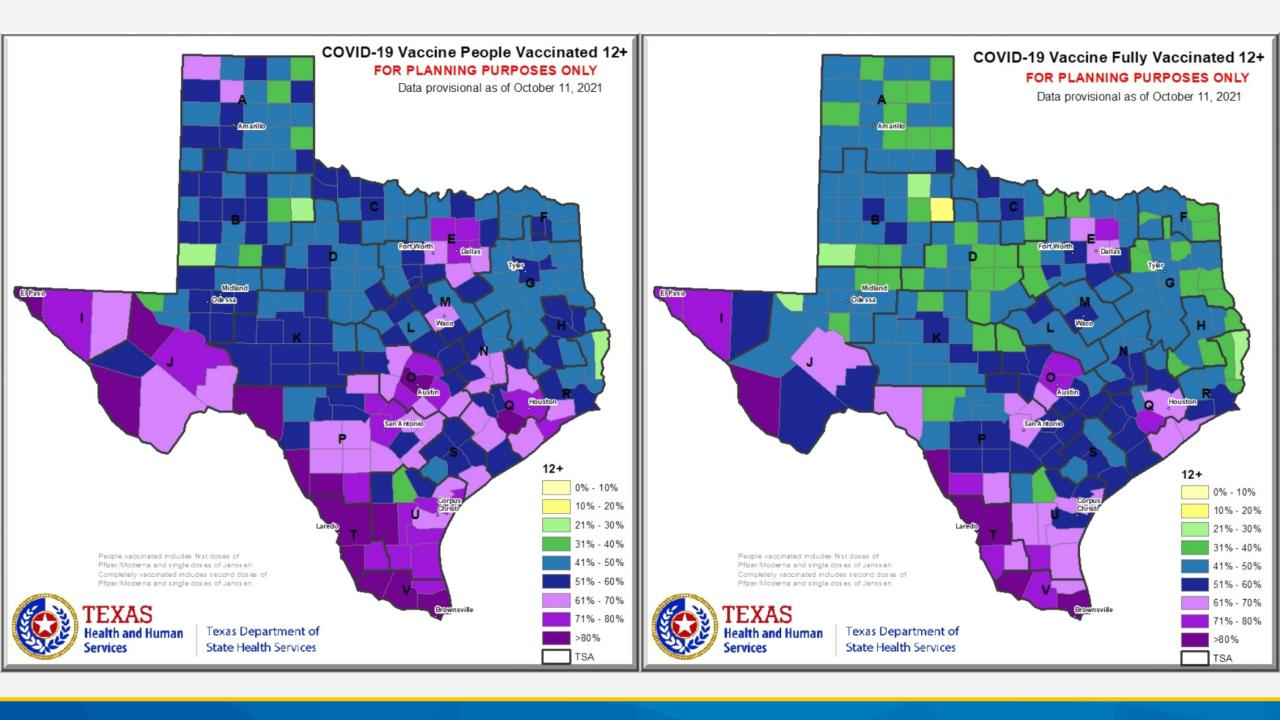


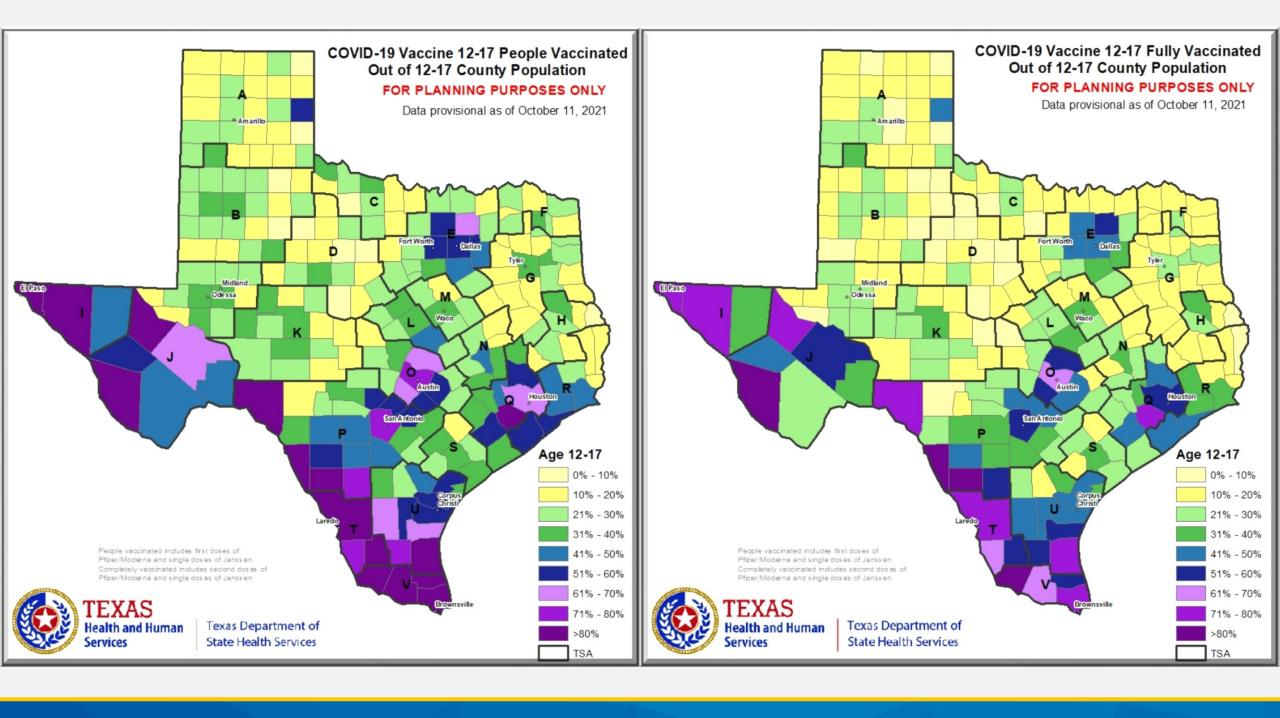
	Population Estimates	People Vaccinated	Fully Vaccinated
Texas Total	28,995,881	17,460,226	15,097,347
		60%	52%
12 years and older	24,101,113	17,454,384	15,095,415
		72%	63%
18 years and older	21,596,071	15,970,343	13,900,633
		74%	64%
65 years and older	3,734,229	3,292,606	2,976,791
		88%	80%

People Vaccinated includes first doses of Moderna and Pfizer and single doses of Janssen. Fully Vaccinated includes second doses of Moderna and Pfizer and single doses of Janssen.

#### Percent People Vaccinated by Age Group by Vaccination Date





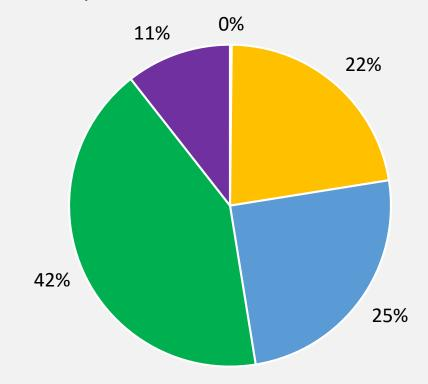


## People Vaccinated with an Additional Dose

August 13th-October 11th, 2021

Age Group	People Vaccinated with an Additional Dose		
12-15 years	1,357		
16-49 years	174,942		
50-64 years	195,827		
65-79 years	329,272		
80+ years	82,918		
Unknown	1		
Total	784,317		

Age of People Vaccinated with an Additional Dose

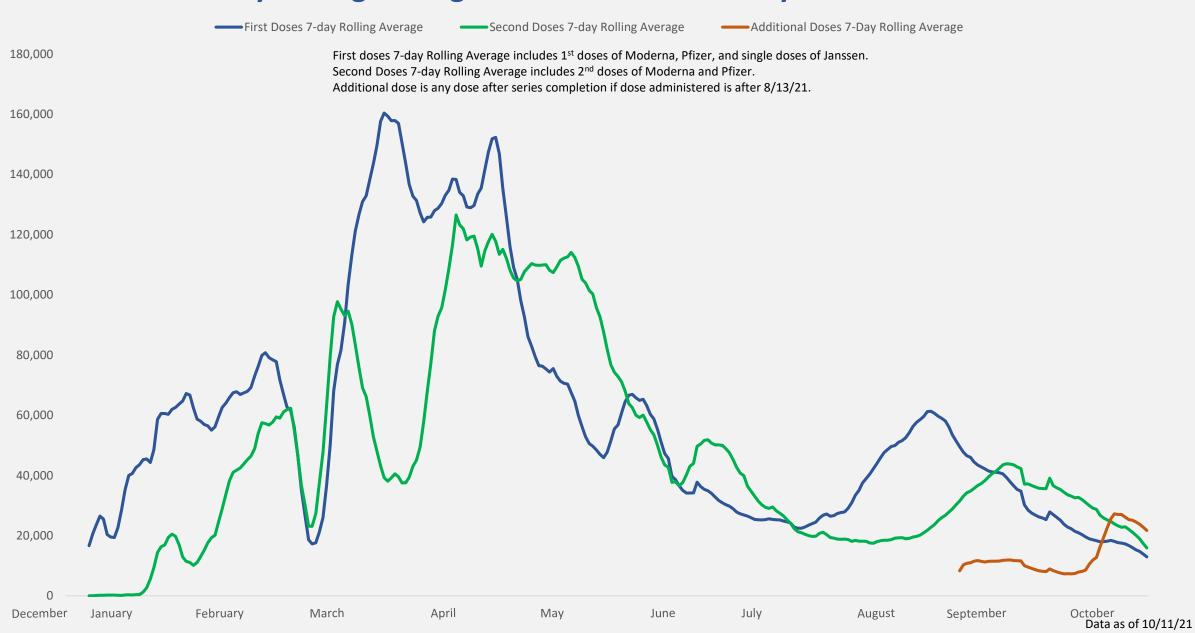


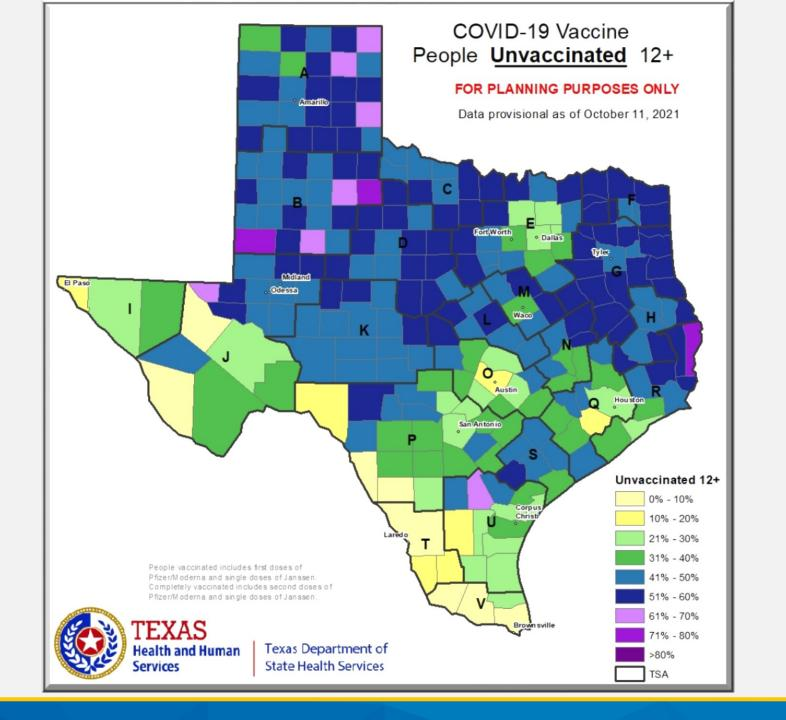
## **COVID-19 Vaccination by Race/Ethnicity**

COVID-19 Vaccine Eligible Texans (Age 12 Years and Older )								
Race/Ethnicity	12+ Population	12+ First Dose Administered	% 12+ First Dose Administered	12+ Unvaccinated	% of the Sub- population Vaccinated	% of the Sub- population Unvaccinated		
Asian	1,221,267	961,341	6%	259,926	79%	21%		
Black	2,868,864	1,385,333	8%	1,483,531	48%	52%		
Hispanic	9,015,937	5,819,952	33%	3,195,985	65%	35%		
White	10,531,405	5,807,889	33%	4,723,516	55%	45%		
Other	458,416	2,416,725	14%	0	100%+	0%		
Unknown		1,068,986	6%					
Total	24,095,889	17,460,226	100%	6,635,663	72%	28%		

Other race includes anyone who identifies as American Indian/Alaskan Native, Native Hawaiian/Other Pacific Islander, Multiracial, or another racial group not specified.

#### 7-Day Rolling Average Doses Administered by Dose Number





## DISCLAIMER

The information presented today is based on CDC's recent guidance and MAY change.

October 13, 2021